PART NUMBER

## **KIS177455**

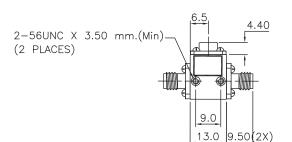
| REV. | DATE | COMMENTS | INITIAL |
|------|------|----------|---------|
|      |      |          |         |

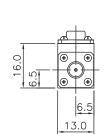
#### **Electrical Data**

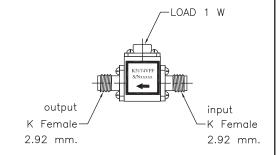
Impedance

35.50-36.00GHz Frequency Range Insertion Loss 1.00dB Max Isolation 20dB Min **VSWR** 1.25 Max Average Power 1 Watt

## **RoHS Compliant**







### **Mechanical Data**

Operating Temperature:

-10 °C - 60 °C

Spec:

| Room Temp:               | +25±5°C |  |
|--------------------------|---------|--|
| Isolation dB ( Min. ):   | 22      |  |
| Insertion Loss dB ( Max. | ): 0.95 |  |
| VSWR ( Max. ):           | 1.19    |  |

50 Ω

Peak Power: 30 W

Drawing not to scale. Dimensions for reference only

Units: mm

# **K**onnect RF

WWW.KONNECTRF.COM 1-800-790-5887

| PART NUMBER KIS1 | <b>77455</b> <sub>2</sub> | DESCRIPTION<br>Isolator, 2<br>35.5-36 ( |
|------------------|---------------------------|---|
| CAGE CODE        | SIGNATURE                 |   |
| 664U0            | X                         | Coi                                     |
| THIS DRAWIN      | G INCLUDING THE           | Hou<br>Boo                              |
| DESIGNS IS T     | Fen                       |   |
| KONNECT RF       | AND IS NOT TO             |   |

BE USED FOR ANY PURPOSE WITHOUT OUR APPROVAL.

35.5-36 GHz, 20 dB Isolation, 1 Watt Average Power Component **Material** Plating/Finish

Isolator, 2.92mm Female Input, 2.92mm Female Output,

Housing Body Female Contact

Aluminum Stainless Steel BeCu

Passivated Gold