| P | ΔF | ۲Т | N | IJΝ | ИE | BEF |
|---|----|----|---|-----|----|-----|
| | | | | | | |

KIS177391

| REV. | | INITIAL |
|------|--|---------|
| | | |

RoHS Compliant

Electrical Data

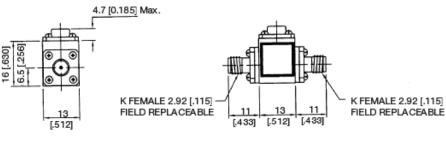
Frequency Range 29 - 40 GHz Isolation 20 dB Min. Insertion Loss 1.00 dB Max. VSWR 1.50 Max. Average Power 1 Watt

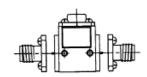
Operating Temperature -40° to + 71°C Storage Temperature -54° to + 85°C

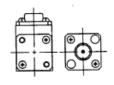
2-56UNC x 3.5 [0.138]

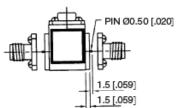
LOAD

11
13
11
[433]
[512]
[433]









VSWR and Frequency Range Specifications are for reference and are dependant on cable type and other application specific conditions

Drawing not to scale. Dimensions for reference only

H Konnect RF

WWW.KONNECTRF.COM 540 NW University Blvd. Ste. 109 Port Saint Lucie, Florida, 34986 1-800-790-5887



WITHOUT OUR APPROVAL.

Isolator - 2.92mm Female Input (Field Replaceable)
2.92mm Female Output (Field Replaceable)

Materials
Body
Nickel Plated